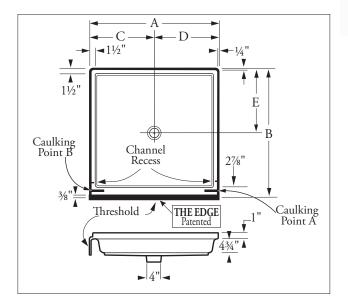


One Piece, single threshold model for recessed installation. Features 1" flange on three remaining sides. Note: The Edge is a 4^{th} Flange. Integral drain with Wedge-Lok[®] Seal.



Edge	Dimension:	3/8"	W X	3/8" h	
------	-------------------	------	-----	--------	--

Model	Α	В	С	D	Е	WT.
3636-1	36"	36"	18"	18"	18"	44
3642-1	36"	42"	18"	18"	21"	53
4234-1	42"	34"	21"	21"	17"	54
4242-1	42"	42"	21"	21"	21"	58
4832-1	48"	32"	24"	24"	16"	54
4834-1	48"	34"	24"	24"	17"	56
6034-1	60"	34"	30"	30"	17"	66

Dimensions subject to change without notice. Contact Florestone Products to verify product specifications.

Standards:

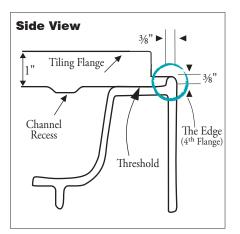
 I.A.P. M.O.
 International Association of Plumbing and Mechanical Officials File No. 0687.

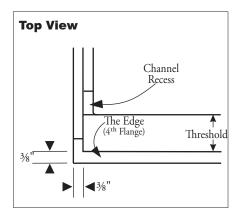
 ANSI
 American National Standards Institute - Specifications Z-124.2.



Florestone Recess Shower Receptors with THE EDGE Patent No. US D540, 926 S







FLORESTONE A Spec Above.

28	51 Falcon Drive	• [Na	dera, CA 93637
T.	559.661.4171	•	T.	800.446.8827
F.	559.661.2070	•	f	lorestone.com

Architect's Specifications

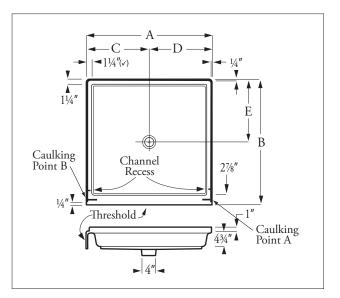
Furnish and install Saflor[®] Shower Receptor manufactured by Florestone Products Co. (Model Number - see table.) The receptor shall be furnished with slip-resistant design that does not interfere with the flow of water nor trap it. Receptor to have integral molded drain (Note: 3634-1 not available with integral drain or as a Corner Model). Receptor to have not less than 1" flange on remaining sides. Receptor to be stain, and fungus resistant. Color to be off-white (unless other specified) and will be resistant to fading and abrasion.

Model shall conform to ANSI-Z124.1.2-2005

SAFLOR® Options and Accessories

Biscuit, Bone	Strainer, Chrome
Josam Jiffy-Joint™	Strainer, Plastic
Wedge-Lok [®] Seal	Repair Kit
Strainer, Brass	

One piece, single threshold model for recessed installation. Features 1" flange on three remaining sides. Integral drain with Wedge-Lok $^{\mbox{\tiny (B)}}$ Seal.



Model	Α	В	С	D	Е	WT.
3232-1*	32"	32"	16"	16"	16"	40
3434-1	34"	34"	17"	17"	17"	42
3634-1**	35½"	331⁄2"	171⁄2"	17¾"	16"	56
5434-1	54"	34"	27"	27"	17"	76
6032-1	60"	32"	30"	30"	16"	76

* Does not meet I.A.P.M.O. minimum size requirements. Check local codes.

** Integral drain not available with this model (3634-1). Supplied with 101 PNC non-caulk drain.

Dimensions subject to change without notice Contact Florestone Products to

verify product specifications.



FLORESTONE PRODUCTS CO., INC.

2851 Falcon Drive • Madera, CA 9363	7
T. 559.661.4171 • T. 800.446.8827	7
F. 559.661.2070 • florestone.com	ſ

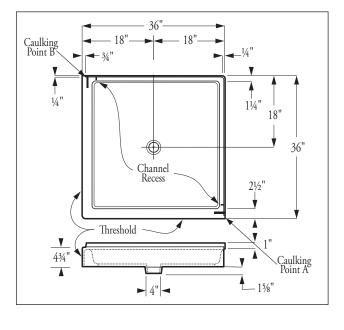
Standards:

I.A.P. M.O.	International Association of Plumbing and Mechanical Officials File No. 0687.	UP
ANSI	American National Standards Institute - Specifications Z-124.2.	\checkmark





One piece, double threshold model for corner installation. Square 36" x 36" dimension allows either right-hand or left-hand corner installation.



Model 3636-2



Florestone Saflor[®] Model 3636-2 Corner Shower Receptors

Architect's Specifications

Furnish and install 3636-2 Saflor[®] Shower Receptor manufactured by Florestone Products Co. The receptor shall have a slip-resistant design that does not interfere with the flow of water nor trap it. Receptor to have integral molded drain and square finished design to allow either right-hand or left-hand installation. Receptor to have not less than 1" flange on two sides and to be stain and fungus resistant. Color to be off-white (unless other specified) and will be resistant to fading and abrasion.

Model shall conform to ANSI-Z-124.2.

SAFLOR® Options and Accessories

Biscuit, Bone Josam Jiffy-Joint™ Wedge-Lok® Seal Strainer, Brass Strainer, Chrome Strainer, Plastic Repair Kit

Dimensions subject to change without notice. Contact Florestone Products to verify product specifications.

Standards:

 I.A.P.M.O. International Association of Plumbing and Mechanical Officials File No. 0687.
 ANSI American National Standards Institute - Specifications Z-124.2.





FLORESTONE PRODUCTS CO., INC.

28	51 Falcon Drive	•	Ma	dera,	CA 93	3637
T.	559.661.4171	•	T.	800.	446.8	827

F. 559.661.2070 • florestone.com

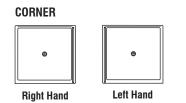
Architect's **Specifications**

Furnish and install Saflor® Shower Receptor manufactured by Florestone Products Co. (Model Number - see table) The receptor shall be furnished with a slip-resistant design that does not interfere with the flow of water nor trap it. Receptor to have integral molded drain and sill with aluminum cap on the side adjacent to the threshold. Receptor to have not less than 1" flange on remaining sides. Receptor to be stain and fungus resistant. Color to be off-white and will be resistant to fading and abrasion. Model shall conform to ANSI-Z-124.2.

SAFLOR® Options and Accessories

Josam Jiffy-Joint™ Wedge-Lok® Seal Strainer, Brass Strainer, Chrome Strainer, Plastic Repair Kit

SPECIFY RIGHT OR LEFT-HAND SILL.



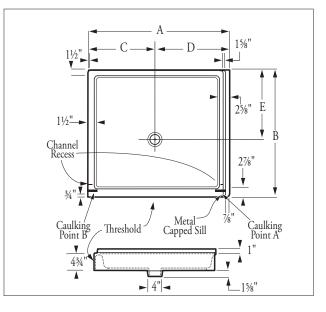


FLORESTONE PRODUCTS CO., INC.

2851 Falcon Drive	• Madera, CA 93637
T. 559.661.4171	• T. 800.446.8827
F. 559.661.2070	• florestone.com



One piece, right or left-hand corner model with metal capped sill 3/4" wide and 11/4" high for glass side wall installation on left or right side of threshold.



Model	Α	В	С	D	Е	WT.
3232-2	33%"	32"	16"	173⁄8"	16"	50
3434-2	353⁄8"	34"	17"	183⁄8"	17"	54
4234-2	433⁄8"	34"	21"	223⁄8"	17"	64
4832-2	493⁄8"	32"	24"	25%"	16"	70
4834-2	493⁄8"	34"	24"	25¾"	17"	75
5434-2	55¾"	34"	27"	28¾"	17"	84
6032-2	61¾"	32"	30"	31¾"	16"	86
6034-2	61%"	34"	30"	313⁄8"	17"	96

Dimensions subject to change without notice. **Contact Florestone Products to verify product specifications.**

Standards:

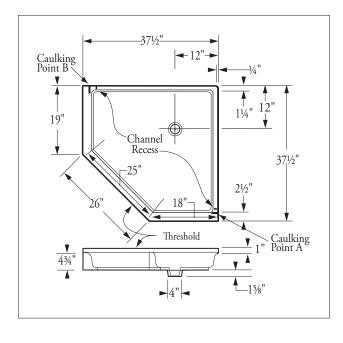
I.A.P. M.O.	International Association of Plumbing and Mechanical Officials File No. 0687.
ANSI	American National Standards Institute - Specifications Z-124.2.





Neo Angle Model

One piece, molded receptor with center door opening for corner installation. 1" flange on two sides. Integral drain with Wedge-Lok[®] Seal.



Model 37½NE0



Florestone Saflor® Molded NEO-Angle Corner Receptor Model 37½ NEO

Architect's Specifications

Furnish and install Saflor[®] Model 37½ Neo Shower Receptor manufactured by Florestone Products Co. The receptor shall be furnished with slip-resistant design that does not interfere with the flow of water nor trap it. Receptor to have integral molded drain. Receptor to have not less than 1" flange on two sides. Receptor to be stain, and fungus resistant. Color to be off-white (unless other specified) and will be resistant to fading and abrasion. Model shall conform to ANSI-Z-124.2.

SAFLOR® Options and Accessories

Biscuit, Bone Josam Jiffy-Joint™ Wedge-Lok® Seal Strainer, Brass Strainer, Chrome Strainer, Plastic Repair Kit

Dimensions subject to change without notice. Contact Florestone Products to verify product specifications.

Standards:

I.A.P.M.O. International Association of Plumbing and Mechanical Officials File No. 0687. ANSI American National Standards Institute - Specifications Z-124.2.

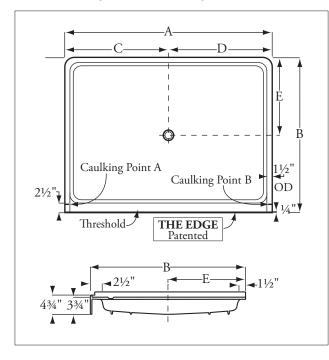


FLORESTONE

28	51 Falcon Drive	•	Ma	dera, CA 9363	7
T.	559.661.4171	•	T.	800.446.882	7



One piece, single threshold model for recessed installation. Features 1" flange on three remaining sides. Center drain.



Model	Α	В	С	D	Е	WT.
3060F	60"	30"	30"	30"	15"	44
3448F	48"	34"	24"	24"	17"	44
3460F	60"	34"	30"	30"	17"	50
3636F	36"	35¾"	18"	18"	18"	38
3642F	42"	36"	21"	21"	18"	45
3648F	47¾"	351/2"	24"	24"	18"	36
3660F	60"	351/2"	30"	30"	17¾"	50
3848F	481/4"	38"	241⁄8"	241⁄8"	19"	58
4242F	42"	42"	21"	21"	21"	50
4248F	47¾"	41 ³ ⁄ ₄ "	24"	24"	21"	47
4842F	421/4"	48"	211⁄8"	211⁄8"	24"	74
4848F	47¾"	48"	24"	24"	24"	50

Standards: I.A.P. M.O.

International Association of Plumbing and Mechanical Officials File No. 0687.



Florestone Molded Fiberglass Recess Shower Receptors with THE EDGE

Architect's Specifications

Furnish and install molded fiberglass one piece shower unit manufactured by Florestone Products Company. Unit to be manufactured of gel-coated fiberglass and to be supplied with slip-resistant floor laminated for extra rigidity. Color will be white (unless otherwise specified). Unit to be supplied with a 2" PNC non-caulk drain

Colors

Standard Color: White Optional Colors: Almond, Biscuit, Bone and Special Granite Colors.

Color matching most major manufacturers' colors available.

Accessories

Strainer, Chrome Strainer, Plastic Repair Kit.

Dimensions may vary $\pm 1/4$ " inch. Please check unit before installation. Place receptor on a bed of mortar or plaster for warranty compliance.

Dimensions subject to change without notice. Contact Florestone Products to verify product specifications.

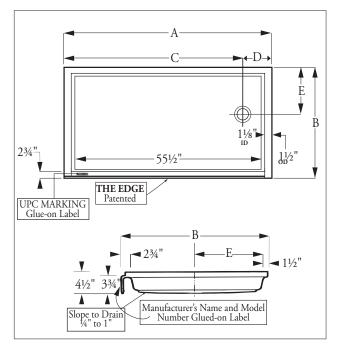


2851 Falcon Drive	• Madera, CA 93637
T. 559.661.4171	• T. 800.446.8827
F. 559.661.2070	• florestone.com



One piece, single threshold model for recessed installation. Features 1" flange on three remaining sides.

Specify RH or LH Drain



One piece, single threshold model for recessed installation. Features 1" flange on three remaining sides. End drain.

MOLDED FIBERGLASS END-DRAIN SHOWER RECEPTORS

Mode	Α	В	С	D	E	WT.
3060F	59¾"	30"	52"	8"	15"	45
3260F	59¾"	32"	52"	8"	15"	45
3460F	601⁄4"	34"	52"	8"	15"	60
3660F	601⁄4"	36"	52"	8"	15"	64

Standards: I.A.P. M.O.

International Association of Plumbing and Mechanical Officials File No. 0687.



Architect's Specifications

Furnish and install molded fiberglass one piece shower unit manufactured by Florestone Products Company. Unit to be manufactured of gel-coated fiberglass and to be supplied with slip-resistant floor laminated for extra rigidity. Color will be white (unless otherwise specified). Unit to be supplied with a 2" PNC non-caulk drain

Colors

Standard Color: White Optional Colors: Almond, Biscuit, Bone and Special Granite Colors.

Color matching most major manufacturers' colors available.

Accessories

Strainer, Chrome Strainer, Plastic Repair Kit.

Dimensions may vary \pm ¹/₄" inch. Please check unit before installation. Place receptor on a bed of mortar or plaster for warranty compliance.

Dimensions subject to change without notice. Contact Florestone Products to verify product specifications.



FLORESTONE PRODUCTS CO., INC.

28	51 Falcon Drive	•	Ma	dera,	CA 936	37
T.	559.661.4171	•	T.	800.	446.88	27

F. 559.661.2070 • florestone.com

UPC ®

Molded Fiberglass Model 3060F-BF Barrier-Free Shower Receptor

60" x 30" Weight: 40 lbs.

Architect's Specifications

Furnish and install one piece, barrier-free shower unit Model 3060F-BF as manufactured by Florestone Products Company. Unit to be manufactured of gel-coated fiberglass meeting Class C Flame Retardance and to be supplied with slip-resistant floor laminated for extra rigidity. Color will be white (unless otherwise specified). Unit to be supplied with a 2" PNC non-caulk drain.

Standard Color: White

Optional Colors

Color matching most major manufacturers' colors are available.

Colors

Standard: White, Bone, Biscuit Special: Granite (see pg. 12)

Dimensions may vary $\pm 1/4$ " inch. Please check unit before installation.

Place receptor on a bed of mortar or plaster for warranty compliance.



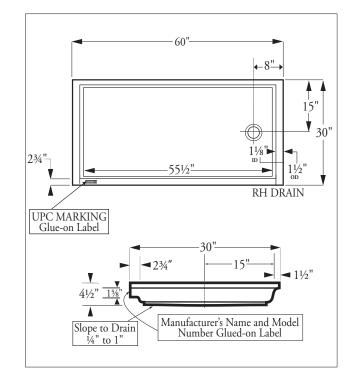
FLORESTONE PRODUCTS CO., INC.

2851 Falcon Drive • Madera, CA 9363			
T. 559.661.4171	• T. 800.446.8827		
F. 559.661.2070	• florestone.com		



One piece, single threshold model for recessed installation. Features 1" flange on three remaining sides. End drain.

Specify RH or LH Drain



Dimensions subject to change without notice. Contact Florestone Products to verify product specifications.

Standards:

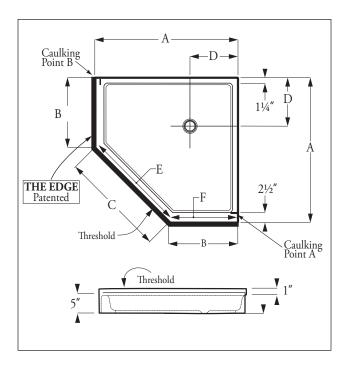
otaniaan ao.		
I.A.P. M.O.	International Association of Plumbing and Mechanical Officials File No. 0687.	UP
ANSI	American National Standards Institute - Specifications Z-124.2.	$\overline{\ }$





Neo Angle Model

One piece, molded receptor with center door opening for corner installation. 1" flange on two sides.



Model	A	В	C	D	E	F	WT
38F-NE0	38"	19¼"	26½"	12"	25"	18¼"	43
42F-NEO	42"	23¾"	26"	12"	24½"	221⁄2"	48

Dimensions subject to change without notice. Contact Florestone Products to verify product specifications.

Standards:

I.A.P.M.O. International Association of Plumbing and Mechanical Officials File No. 0687. ANSI American National Standards Institute - Specifications Z-124.2.



Molded Fiberglass Neo Corner Shower Receptor

Architect's Specifications

Furnish and install Molded Fiberglass NEO Corner Shower Receptor manufactured by Florestone Products Co. The receptor shall be furnished with slip-resistant design that does not interfere with the flow of water nor trap it. Receptor to have not less than 1" flange on two sides. Receptor to be stain, and fungus resistant. Color to be white (unless other specified) and will be resistant to fading and abrasion. Model shall conform to ANSI-Z-124.2.

Options and Accessories


Standard: White, Bone, Biscuit Special: Granite Strainer, Chrome Strainer, Plastic Repair Kit

Dimensions may vary $\pm 1/4''$ inch. Please check unit before installation.

Place receptor on a bed of mortar or plaster for warranty compliance.



2851 Falcon Drive	• Madera, CA 93637
T. 559.661.4171	• T. 800.446.8827
F. 559.661.2070	• florestone.com



Α	В	С	D	Е	WT.
30"	30"	15"	15"	15"	160
30"	36"	18"	18"	15"	250
30"	60"	30"	30"	15"	400
32"	32"	16"	16"	16"	241
32"	36"	18"	18"	16"	295
32"	42"	21"	21"	16"	325
32"	46"	23"	23"	16"	340
32"	48"	24"	24"	16"	360
32"	54"	27"	27"	16"	425
32"	60"	30"	30"	16"	435
34"	34"	17"	17"	17"	253
34"	42"	21"	21"	17"	335
34"	48"	24"	24"	17"	346
36"	30"	15"	15"	18"	250
36"	32"	16"	16"	18"	295
36"	34"	17"	17"	18"	300
36"	36"	18"	18"	18"	315
36"	42"	21"	21"	18"	365
36"	48"	24"	24"	18"	445
36"	54"	27"	27"	18"	465
36"	60"	30"	30"	18"	500
40"	40"	20"	20"	20"	390
40"	48"	24"	24"	20"	510
42"	32"	16"	16"	21"	325
42"	34"	17"	17"	21"	335
42"	36"	18"	18"	21"	365
42"	42"	21"	21"	21"	381
48"	32"	16"	16"	24"	360
48"	34"	17"	17"	24"	346
48"	36"	18"	18"	24"	445
48"	48"	24"	24"	24"	550
54"	36"	18"	18"	27"	465
60"	30"	15"	15"	30"	400
60"	32"	16"	16"	30"	435
60"	36"	18"	18"	30"	500

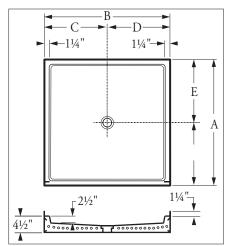
Model 100 is not I.A.P.M.O. listed.

Dimensions subject to change without notice. Contact Florestone Products to verify product specifications.

Dimensions may vary $\pm 1/4^{"}$ inch. Please check unit before installation. Place receptor on a minimum $1/4^{"}$ bed of mortar or plaster for warranty compliance.

Florestone Terrazzo Model 100 Shower Receptors

Center drain terrazzo shower receptor with 1¼" flanges on all four sides.



Architect's Specifications

Furnish and install Model 100 terrazzo receptor as manufactured by Florestone Products Company. Shoulder will be not less than 21/2" inside. Flange, cast integral. will be galvanized-bonderized steel and extend not less than one inch (1") above shoulder on four sides for installation. Drain body will be brass, cast integral, and will provide for a non-caulked connection not less than one inch deep to a two inch pipe. Receptor will be manufactured of tan and white marble chips cast in white Portland cement to produce a compressive strength of not less than 3,000 PSI, seven days after casting. Terrazzo surface will be ground, polished, and the entire unit sealed to resist stains and moisture after any air holes and/or pits are grouted. Receptor will be reinforced with 16 gauge wire. Removable type stainless steel strainer plate will be supplied.

Options

Offset drain. (Drawings required)

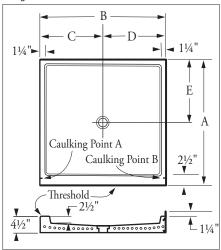
Note: Terrazzo is not designed to be used with anything that is over 130 degrees Fahrenheit.



28	51 Falcon Drive	•	Ma	dera,	CAS	93637
T.	559.661.4171	•	T.	800.	446	8827
F.	559.661.2070	•	f	lores	tone	.com

Florestone Terrazzo Model 200 Recess Shower Receptors

Center drain terrazzo shower receptor with 11/4" flanges on three sides for recess installation.



Architect's Specifications

Furnish and install Model 200 receptor as manufactured by Florestone Products Company. Shoulder will be not less than 21/2" inside. Flange, cast integral, will be galvanized-bonderized steel and extend not less than one inch (1") above shoulder on three sides for installation. Drain body will be brass, cast integral, and will provide for a non-caulked connection not less than one inch deep to a two inch pipe. Receptor will be manufactured of tan and white marble chips cast in white Portland cement to produce a compressive strength of not less than 3,000 PSI, seven days after casting. Terrazzo surface will be ground, polished, and the entire unit sealed to resist stains and moisture after any air holes and/or pits are grouted. Receptor will be reinforced with 16 gauge wire. Removable type stainless steel strainer plate will be supplied.

Options

Offset drain. Additional flanges. (Drawings required)

Note: Terrazzo is not designed to be used with anything that is over 130 degrees Fahrenheit.



FLORESTONE PRODUCTS CO., INC.

2851 Falcon Drive	• Madera, CA 93637
T. 559.661.4171	• T. 800.446.8827
F. 559.661.2070	• florestone.com



$\begin{array}{cccccccccccccccccccccccccccccccccccc$	Α	В	С	D	Е	WT.
$\begin{array}{cccccccccccccccccccccccccccccccccccc$	30"	30"T	15"	15"	15"	160
$\begin{array}{c ccccccccccccccccccccccccccccccccccc$	30"	36"T	18"	18"	15"	250
$\begin{array}{cccccccccccccccccccccccccccccccccccc$	30"	60"T	30"	30"	15"	400
$\begin{array}{c ccccccccccccccccccccccccccccccccccc$	32"	32"T	16"	16"	16"	241
$\begin{array}{cccccccccccccccccccccccccccccccccccc$	32"	36"T	18"	18"	16"	295
$\begin{array}{c ccccccccccccccccccccccccccccccccccc$	32"	42"T	21"	21"	16"	325
$\begin{array}{c ccccccccccccccccccccccccccccccccccc$	32"	46"T	23"	23"	16"	340
$\begin{array}{c ccccccccccccccccccccccccccccccccccc$	32"	48"T	24"	24"	16"	360
$\begin{array}{c ccccccccccccccccccccccccccccccccccc$	32"	54"T	27"	27"	16"	425
$\begin{array}{c ccccccccccccccccccccccccccccccccccc$	32"	60"T	30"	30"	16"	435
$\begin{array}{c ccccccccccccccccccccccccccccccccccc$	34"	34"T	17"	17"	17"	253
$\begin{array}{c ccccccccccccccccccccccccccccccccccc$	34"	42"T	21"	21"	17"	335
$\begin{array}{c ccccccccccccccccccccccccccccccccccc$	34"	48"T	24"	24"	17"	346
$\begin{array}{c ccccccccccccccccccccccccccccccccccc$	36"	30"T	15"	15"	18"	250
$\begin{array}{c ccccccccccccccccccccccccccccccccccc$	36"	32"T	16"	16"	18"	295
$\begin{array}{c ccccccccccccccccccccccccccccccccccc$	36"	34"T	17"	17"	18"	300
$\begin{array}{c ccccccccccccccccccccccccccccccccccc$	36"*	36"T	18"	18"	18"	315
$\begin{array}{c ccccccccccccccccccccccccccccccccccc$	36"*	42"T	21"	21"	18"	365
$\begin{array}{c ccccccccccccccccccccccccccccccccccc$	36"*	48"T	24"	24"	18"	445
$\begin{array}{c ccccccccccccccccccccccccccccccccccc$	36"*	54"T	27"	27"	18"	465
$\begin{array}{c ccccccccccccccccccccccccccccccccccc$	36"*	60"T	30"	30"	18"	500
$\begin{array}{c ccccccccccccccccccccccccccccccccccc$	40"*	40"T	20"	20"	20"	390
$\begin{array}{c ccccccccccccccccccccccccccccccccccc$	40"*	48"T	24"	24"	20"	510
$\begin{array}{c ccccccccccccccccccccccccccccccccccc$	42"	32"T	16"	16"	21"	325
$\begin{array}{c ccccccccccccccccccccccccccccccccccc$	42"	34"T	17"	17"	21"	335
$\begin{array}{c ccccccccccccccccccccccccccccccccccc$	42"*	36"T	18"	18"	21"	365
48" 34"T 17" 17" 24" 346 48"* 36"T 18" 18" 24" 445 48"* 48"T 24" 24" 24" 550 54"* 36"T 18" 18" 27" 465 60" 30"T 15" 15" 30" 400 60" 32"T 16" 16" 30" 435	42"*	42"T	21"	21"	21"	381
$\begin{array}{c ccccccccccccccccccccccccccccccccccc$	48"	32"T	16"	16"	24"	360
48"* 48"T 24" 24" 550 54"* 36"T 18" 27" 465 60" 30"T 15" 15" 30" 400 60" 32"T 16" 16" 30" 435	48"	34"T	17"	17"	24"	346
54"* 36"T 18" 18" 27" 465 60" 30"T 15" 15" 30" 400 60" 32"T 16" 16" 30" 435	48"*	36"T	18"	18"	24"	445
60" 30"T 15" 30" 400 60" 32"T 16" 16" 30" 435	48"*	48"T	24"	24"	24"	550
<u>60" 32"T 16" 16" 30" 435</u>	54"*	36"T	18"	18"	27"	465
	60"	30"T	15"	15"	30"	400
60"* 36"T 18" 18" 30" 500	60"	32"T	16"	16"	30"	435
	60"*	36"T	18"	18"	30"	500

*Meets I.A.P.M.O. minimum size requirements.

UPC Standards: International Association of Plumbing and Mechanical Officials File No. 0687.

Dimensions subject to change without notice. Contact Florestone Products to verify product specifications.

Dimensions may vary $\pm 1/4''$ inch. Please check unit before installation. Place receptor on a minimum 1/4'' bed of mortar or plaster for warranty compliance.



Α	В	С	D	Е	WT.
30"	30"T	15"	15"	15"	160
30"	36"T	18"	18"	15"	250
30"	60"T	30"	30"	15"	400
32"	32"T	16"	16"	16"	241
32"	36"T	18"	18"	16"	295
32"	42"T	21"	21"	16"	325
32"	46"T	23"	23"	16"	340
32"	48"T	24"	24"	16"	360
32"	54"T	27"	27"	16"	425
32"	60"T	30"	30"	16"	435
34"	34"T	17"	17"	17"	253
34"	42"T	21"	21"	17"	335
34"	48"T	24"	24"	17"	346
36"	30"T	15"	15"	18"	250
36"	32"T	16"	16"	18"	295
36"	34"T	17"	17"	18"	300
36"*	36"T	18"	18"	18"	315
36"*	42"T	21"	21"	18"	365
36"*	48"T	24"	24"	18"	445
36"*	54"T	27"	27"	18"	465
36"*	60"T	30"	30"	18"	500
40"*	40"T	20"	20"	20"	390
40"*	48"T	24"	24"	20"	510
42"	32"T	16"	16"	21"	325
42"	34"T	17"	17"	21"	335
42"*	36"T	18"	18"	21"	365
42"*	42"T	21"	21"	21"	381
48"	32"T	16"	16"	24"	360
48"	34"T	17"	17"	24"	346
48"*	36"T	18"	18"	24"	445
48"*	48"T	24"	24"	24"	550
54"*	36"T	18"	18"	27"	465
60"	30"T	15"	15"	30"	400
60"	32"T	16"	16"	30"	435
60"*	36"T	18"	18"	30"	500

*Meets I.A.P.M.O. minimum size requirements

UPC Standards: International Association of Plumbing and Mechanical Officials File No. 0687.

Dimensions subject to change without notice. **Contact Florestone Products to verify product specifications.**

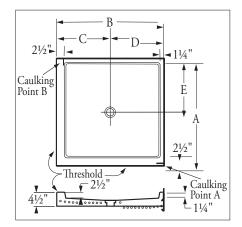
MODEL 300 CORNER 2 TILING **FLANGES**



Right Hand

Florestone Terrazzo Model 300 Corner Shower Receptors

Center drain terrazzo shower receptor with 1¹/₄" flange on two sides and double threshold for corner installation.



Architect's **Specifications**

Furnish and install Model 300 terrazzo receptor as manufactured by Florestone Products Company. Shoulder will be not less than 21/2" inside. Flange, cast integral, will be galvanizedbonderized steel and extend not less than one inch (1") above shoulder on two sides for installation. Drain body will be brass, cast integral, and will provide for a non-caulked connection not less than one inch deep to a two inch pipe. Receptor will be manufactured of tan and white marble chips cast in white Portland cement to produce a compressive strength of not less than 3,000 PSI, seven days after casting. Terrazzo surface will be ground, polished, and the entire unit sealed to resist stains and moisture after any air holes and/or pits are grouted. Receptor will be reinforced with 16 gauge wire. Removable type stainless steel strainer plate will be supplied.

Options

Offset drain.

Additional flanges. (Drawings required)

Note: Terrazzo is not designed to be used with anything that is over 130

Place receptor on a minimum 1/4 bed of mortar or plaster for warranty compliance.



2851 Falcon Drive	• Madera, CA 93637
T. 559.661.4171	• T. 800.446.8827
F. 559.661.2070	• florestone.com

Florestone Terrazzo Model 350 NEO-Angle Shower Receptors

Neo angle terrazzo shower receptor for corner installation, with 12" center drain and flanges on two sides for corner installation. Center door opening.

Architect's Specifications

Furnish and install Model 350 terrazzo receptor as manufactured by Florestone Products Company. Shoulder will be not less than 21/2" inside. Nailing flange, cast integral, will be galvanized-bonderized steel and extend not less than one inch (1") above shoulder on two sides for installation. Drain body will be brass, cast integral, and will provide for a non-caulked connection not less than one inch deep to a two inch pipe. Receptor will be manufactured of tan and white marble chips cast in white Portland cement to produce a compressive strength of not less than 3,000 PSI, seven days after casting. Terrazzo surface will be ground, polished, and the entire unit sealed to resist stains and moisture after any air holes and/or pits are grouted. Receptor will be reinforced with 16 gauge wire. Removable type stainless steel strainer plate will be supplied.

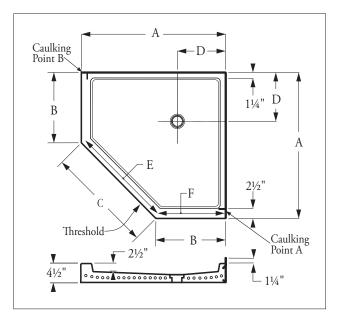
Options

Offset drain. Additional flanges. (Drawings required)

Note: Terrazzo is not designed to be used with anything that is over 130 degrees Fahrenheit.

FLORES'





A	В	C	D	E	F	WT.
34"	17½"	22¾"	12"	22"	16"	250
36"	17¼"	26¾"	12"	251⁄2"	16½"	277
38"*	19"	26½"	12"	251⁄2"	18½"	300
40"*	18¾"	291⁄2"	12"	28"	18"	325
42"	221⁄4"	27%"	12"	25"	20"	?

*Meets I.A.P. M.O. minimum size requirements.



Standards: International Association of Plumbing and Mechanical Officials File No. 0687.

Dimensions may vary $\pm 1/4''$ inch. Please check unit before installation.

Place receptor on a minimum 1/4'' bed of mortar or plaster for warranty compliance.

2851 Falcon Drive	• Madera, CA 93637
T. 559.661.4171	• T. 800.446.8827
F. 559.661.2070	 florestone.com

FLORESTONE PRODUCTS CO., INC.

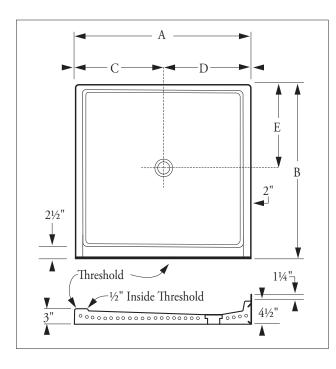
A Spec Above."

Dimensions subject to change without notice. Contact Florestone Products to verify product specifications.



Model 400

Barrier free, center drain Terrazzo Shower Receptors with reduced threshold height.



A*	В	C	D	Ε	WT
36"	36"	18"	18"	18"	315
√ 40 "	38"	20"	20"	19"	370
42"	42"	21"	21"	21"	381
42"	36"	21"	21"	18"	365
48"	36"	24"	24"	18"	445
48"	48"	24"	24"	24"	550
60"	32"	30"	30"	16"	435
60"	36"	30"	30"	18"	500
√ 63"	33"	311/2"	31½"	16½"	500

★Width of threshold (other sizes available upon request)

✓ Conforms to ADA Requirements

Dimensions subject to change without notice. Contact Florestone Products to verify product specifications.

Florestone Model 400 Barrier-Free Terrazzo-Shower Receptors



Some Models Conform to ADA REQUIREMENTS*

Architect's Specifications

Furnish and install wheelchair accessible Terrazzo Shower Receptor Model 400 as manufactured by Florestone Products Company. Flanges on three sides, cast integral, shall be of galvanized-bonderized steel and shall extend not less than 1" above the shoulders. Shoulders on three sides shall be not less than $2\frac{1}{2}$ " inside. Threshold shall be not more than $\frac{1}{2}$ " above receptor floor to allow for barrier free entrance. Drain body shall be brass, cast integral, and shall provide for a non-caulked connection not less than one inch deep to a 2" pipe. Removable type stainless steel strainer plate shall be supplied. Receptor shall be manufactured of tan and white marble chips cast in white Portland cement to produce a compressive strength of not less than 3,000 PSI, seven days after casting. Terrazzo surface shall be ground, polished, and the entire unit sealed to resist stains and moisture. Receptors reinforced with 16-gauge wire.

Options

Offset drain. Additional flanges. (Drawings required)

Note: Terrazzo is not designed to be used with anything that is over 130 degrees Fahrenheit.



2851 Falcon Drive • Madera, CA 93637				
T.	559.661.4171	•	T.	800.446.8827
F.	559.661.2070	•	f	lorestone.com

Florestone Model 500 Barrier-Free Terrazzo-Shower Receptors

Architect's Specifications

Furnish and install wheelchair accessible Terrazzo Shower Receptor Model 500 as manufactured by Florestone Products Company. Flanges on three sides, cast integral, shall be of galvanized-bonderized steel and shall extend not less than 1" above the shoulders. Shoulders on three sides shall be not less than 21/2" inside. Threshold shall be not more than $\frac{1}{2}$ above receptor floor to allow for barrier free entrance with an integral ramp. Drain body shall be brass, cast integral, and shall provide for a non-caulked connection not less than one inch deep to a 2" pipe. Removable type stainless steel strainer plate shall be supplied. Receptor shall be manufactured of tan and white marble chips cast in white Portland cement to produce a compressive strength of not less than 3,000 PSI, seven days after casting. Terrazzo surface shall be ground, polished, and the entire unit sealed to resist stains and moisture. Receptors reinforced with 16-gauge wire.

Options

Offset drain. Additional flanges. (Drawings required)

Note: Terrazzo is not designed to be used with anything that is over 130 degrees Fahrenheit.

FLC)R	ES7	[O]	NE
		E	A Spec	Above."

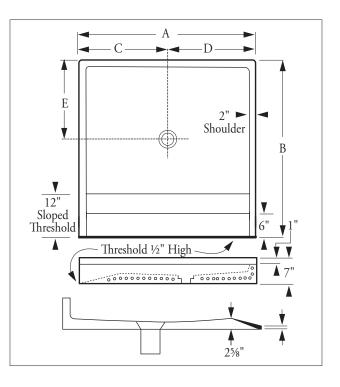
FLORESTONE PRODUCTS CO., INC.

28	851 Falcon Drive	•	Ma	dera, CA 93637
T.	559.661.4171	•	T.	800.446.8827
F.	559.661.2070		f	lorestone.com



Model 500

Barrier free Terrazzo Shower Receptors with built-in stainless steel ramp.



Α	В	C	D	Ε	HT	WT
36"	36"	18"	18"	12"	7"	315
40"	40"	20"	20"	12"	7"	370
42"	48"	21"	21"	12"	7"	510
48"	48"	24"	24"	18"	7"	550

Note: Exterior floor drain for water run-off recommended.

Place receptor on a minimum 1/4'' bed of mortar or plaster for warranty compliance.

UPC A P.M 0 Interna

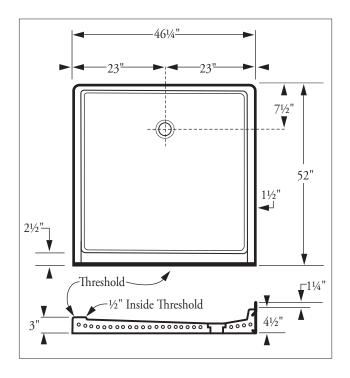
LA.P.M.O. International Association of Plumbing and Mechanical Officials File No. 0687.

Dimensions subject to change without notice. Contact Florestone Products to verify product specifications.



Model 23-2HR

Barrier free, wheelchair accessible Terrazzo Shower Receptor. Reduced threshold height for wheelchair accessibility.



Florestone Model 23-2HR Barrier-Free Terrazzo Shower Receptor

46°" x 52" x 3" Weight: 500 lbs.

Architect's Specifications

Furnish and install wheelchair accessible terrazzo shower receptor Model 23-2HR as manufactured by Florestone Products Company. Flanges on three sides, cast integral, shall be of galvanized-bonderized steel and shall extend not less than 1" above the shoulders. Shoulders on three sides shall be not less than 21/2" inside. Threshold shall be not more than 1/2" above receptor floor to allow for barrier free entrance. Drain body shall be brass, cast integral, and shall provide for a non-caulked connection not less than one inch deep to a 2" pipe. Removable type stainless steel strainer plate shall be supplied. Receptor shall be manufactured of tan and white marble chips cast in white Portland cement to produce a compressive strength of not less than 3,000 PSI, seven days after casting. Terrazzo surface shall be ground, polished, and the entire unit sealed to resist stains and moisture after any air holes and/or pits are grouted. Receptors reinforced with 16-gauge wire.

Note: Terrazzo is not designed to be used with anything that is over 130 degrees Fahrenheit.





Place receptor on a minimum $\frac{1}{4}$ bed of mortar or plaster for warranty compliance.

Dimensions subject to change without notice. Contact Florestone Products to verify product specifications.



2851 Falcon Drive • Madera, CA 93637				
T. 559.661	I.4171 • T.	800.446.8827		
F. 559.66 ⁻	1.2070 •	florestone.com		